

# Ecdysteroids affect female reproductive status and outcome of contest over hosts in the parasitoid wasp Eupelmus vuilleti

Anthony G.E. Mathiron, Charly Dixneuf, Nathalie Mondy, Charlotte Lécureuil, Ryan Earley, Marlène Goubault

#### ▶ To cite this version:

Anthony G.E. Mathiron, Charly Dixneuf, Nathalie Mondy, Charlotte Lécureuil, Ryan Earley, et al.. Ecdysteroids affect female reproductive status and outcome of contest over hosts in the parasitoid wasp Eupelmus vuilleti. Hormones and Behavior, 2020, 125, pp.104819. 10.1016/j.yhbeh.2020.104819. hal-02971516

# HAL Id: hal-02971516 https://univ-lyon1.hal.science/hal-02971516v1

Submitted on 22 Aug 2022

**HAL** is a multi-disciplinary open access archive for the deposit and dissemination of scientific research documents, whether they are published or not. The documents may come from teaching and research institutions in France or abroad, or from public or private research centers. L'archive ouverte pluridisciplinaire **HAL**, est destinée au dépôt et à la diffusion de documents scientifiques de niveau recherche, publiés ou non, émanant des établissements d'enseignement et de recherche français ou étrangers, des laboratoires publics ou privés.



#### Ecdysteroids affect female reproductive status and outcome of contest

### 2 over hosts in the parasitoid wasp Eupelmus vuilleti

- 4 Anthony G.E. Mathiron<sup>1</sup>, Charly Dixneuf<sup>1</sup>, Nathalie Mondy<sup>2</sup>, Charlotte Lécureuil<sup>1</sup>, Ryan L. Earley<sup>3\*</sup>
- 5 and Marlène Goubault<sup>1\*</sup>
- 6 <sup>1</sup>Institut de Recherche sur la Biologie de l'Insecte, UMR 7261 CNRS Université de Tours, Parc Grandmont, 37200
- 7 Tours, France

1

3

13

- 8 <sup>2</sup> Laboratoire d'Ecologie des Hydrosystèmes Naturels et Anthropisés, CNRS, UMR 5023 LEHNA, Université Lyon 1, 3
- 9 rue Raphaël Dubois, 69622 Villeurbanne
- <sup>3</sup>Department of Biological Sciences, The University of Alabama, 300 Hackberry Lane, Box 870344, Tuscaloosa, AL
- 11 35487, United States
- \*Authors contributed equally
- **14** Author for correspondence:
- 15 Anthony Mathiron
- 16 E-mail: <a href="mailto:anthony.mathiron@sfr.fr">anthony.mathiron@sfr.fr</a>
- **Abstract.** Ecdysteroids are a family of insect hormones that may play a role in modulating
- 19 aggressive behavior in reproductive contexts. In Hymenoptera, the few studies investigating the link
- 20 between ecdysteroid titers, reproduction and aggressiveness during contests concern solely eusocial
- 21 species. Here, we explored whether ecdysteroid titers influenced female reproductive status as well
- 22 as aggressiveness and resolution of conflict in a solitary ectoparasitoid, Eupelmus vuilleti
- 23 (Hymenoptera: Eupelmidae). Eupelmus vuilleti females parasitize and feed upon juvenile stages of
- 24 Callosobruchus maculatus (Coleoptera: Bruchidae). When two E. vuilleti females are simultaneously
- 25 present on a patch, they tend to protect the host they exploit by displaying aggressive behaviors

towards conspecific competitors. To our knowledge, nothing is known about the association between ecdysteroids and aggressiveness or the outcome of contests for host access in solitary insects. First, we quantified ecdysteroid titers that naturally circulate in females without fighting experience and after a contest over host access. Ecdysteroid titers measured after the contest did not correlate with female aggressiveness during the contest, but winner wasps had higher titers than both losers and females that did not fight. Then, we manipulated hormone titers via injection: ecdysone favored egg maturation (i.e., gonadotropic effect) within 24h and increased almost immediately the females' probability of winning host access without affecting their aggressiveness. Our results represent an important step in understanding how hormones, such as ecdysteroids, mediate insect behavior during intraspecific competition.

**Key words:** ecdysteroids, egg maturation, aggressive behaviors, conflict resolution, hymenopteran parasitoid

#### 1. Introduction

Intraspecific competition for indivisible resources may lead to direct interactions between individuals during contests (Kokko, 2013; Hardy and Briffa, 2013). Winning a contest generally provides profound fitness benefits to animals as they can get access to food (Barton, 1993; Vogel, 2005), a sexual partner (West-Eberhard, 1979; Schwagmeyer and Woontner, 1985; Simmons, 1986), dominance status (Chase, 1974) or a territory (Festa-Bianchet *et al.*, 1990). Because aggressiveness may help individuals to obtain such resources, many vertebrate and invertebrate taxa commonly exhibit aggressive behaviors during contests (Collias, 1944; Breed and Bell, 1983; Hardy and Briffa, 2013). For example, in parasitoid insects, females compete to lay their eggs on hosts from which their offspring develop, and aggressive interactions between females for host access have been observed in different parasitoid species (Hughes *et al.*, 1994; Petersen and Hardy, 1996; Field and

Calbert, 1999; Goubault *et al.*, 2007; Mohamad *et al.*, 2013, Mathiron *et al.*, 2018). However, being aggressive can also be costly, as associated physical injuries can lead to death (Palombit, 1993; Innocent *et al.*, 2011) and the inherent decrease in vigilance may increase predation risk (Jakobsson *et al.*, 1995; Díaz-Uriarte, 1999).

51

52

53

54

55

56

57

58

59

60

61

62

63

64

65

66

67

68

69

70

71

72

73

74

75

Hormones function, in part, to allow animals to match their physiology to the situations they face and adjust their behavior accordingly. Males of many vertebrates respond to social challenges from conspecific with a rapid increase in androgen titers such as testosterone, which supports and stimulates the expression of aggressive behaviors (reviewed in Wingfield et al., 1990; Moore et al., 2019). In insects, there is growing evidence that hormones may respond to social challenge in ways that parallel androgens in vertebrates (reviewed in Tibbetts and Crocker, 2014; Tibbetts et al., 2019), such as in male and female burying beetles Nicrophorus orbicollis (Scott, 2006), male lobster cockroaches Nauphoeta cinerea (Kou et al., 2008, 2019) and female wasps Polistes dominulus (Tibbetts and Huang, 2010). The majority of studies investigating how hormones mediate insect behaviors in competitive contexts have focused on juvenile hormone (JH), but another important class of hormones are the ecdysteroid hormones (ESH) – mainly ecdysone and 20-hydroxy-ecdysone (20E). In adults, ESH are produced by the fat body, gonads or epidermis (Festucci-Buselli et al., 2008; Bloch et al., 2009) and act in almost all body tissues, such as central nervous system, fat body, midgut and reproductive tissues in both males and females (reviewed in Schwedes and Carney, 2012). Similar to androgens, ESH pass into the cell and bind to nuclear receptors: in this case, a heterodimer composed of the ecdysone receptor (EcR) and the Ultraspiracle (USP; Thomas et al., 1993, Yao et al., 1992). Finally, the receptor-hormone complex binds to specific sequences of the DNA to regulate gene transcription (Bloch et al., 2009; Roy et al., 2018).

In adult females, ESH are mainly involved in the control of reproduction and reproductive behaviors (reviewed in Nijhout, 1994; Elekonich and Robinson, 2000; Ringo, 2002). For example, in eusocial Hymenoptera, *Bombus terrestris*, egg-laying mated queens have higher ESH titers than

virgin queens (Bloch et al., 2000; Geva et al., 2005), and ESH titers are higher in egg-laying worker honeybees than in both nurses and foragers, and even higher in egg-laying queens (Robinson et al., 1991). By contrast, Hartfelder et al. (2002) found no difference between virgin queens and mated egg-laying queens of the stingless bee, *Melipona quadrifasciata*. In addition, ESH have rapid actions on cell-membrane properties that might be particularly relevant for understanding their role as behavioral mediators during intraspecific competition (Bloch et al., 2009), but the few studies measuring links between ESH titers and the expression of behaviors such as aggressiveness have found inconsistent results. In eusocial hymenopterans, ESH titers are elevated in highly aggressive, high-ranking workers relative to low-ranking workers in the queenless ant Streblognathus peetersi (Brent et al., 2006). In Polistes dominula, overwintered foundresses females injected with 20E in the pre- and early-nesting phases were more likely to become dominant (i.e., displaying the highest number of aggressive behaviors). In contrast, 20E titers in the haemolymph are very low and are not associated with dominance rank of females in the late pre-emergent stage in the same species, as well as in the South African species *Polistes smithii* (Kelstrup et al., 2015). Here, we explored how ESH mediate female reproductive status, aggressive behaviors during contests over host access and the outcome of such contests in the parasitoid wasp Eupelmus vuilleti Crawford (Hymenoptera: Eupelmidae). E. vuilleti is a solitary ectoparasitoid (i.e., only one offspring can develop per host, with supernumerary juveniles being killed during larval competition; Fisher, 1961) that parasitizes and feeds upon larvae and pupae of the cowpea seed beetle Callosobruchus maculatus (Coleoptera: Bruchidae), which infest seeds of Vigna unguiculata (Fabaceae). Female E. vuilleti are known to protect the host they exploit by displaying aggressive behaviors towards conspecific competitors (Mohamad et al., 2010; Mathiron et al., 2018). Previous studies have shown that one major factor affecting aggressiveness and contest outcomes in E. vuilleti females is their

number of mature eggs (i.e., egg load): females are usually more aggressive and are more likely to

win contests when they have a greater egg load (Mohamad et al., 2010, 2012; Mathiron et al., 2018,

76

77

78

79

80

81

82

83

84

85

86

87

88

89

90

91

92

93

94

95

96

97

98

99

2019). Moreover, Mathiron *et al.* (2019) showed that wasps fighting over host access were more aggressive when they had more ready-to-lay eggs, and this effect was stronger when females were injected with JH. Finally, it is known that ecdysone is the main ESH secreted by reproductively active females (Bodin *et al.*, 2007, 2009), and that simple contact with a host can trigger an increase in its levels, correlated with the maturation of a single egg within 24 hours (Casas *et al.*, 2009). Altogether, these results indicate the potential of ESH as a behavioral mediator in *E. vuilleti*. Surprisingly, nothing is known about the role of this hormone family in aggressiveness and contest outcome during competition for host access.

We designed a first experiment to quantify natural ESH titers circulating in *E. vuilleti* females both without a host and after fighting over a host, and the extent to which contest aggressiveness and outcome relate to these titers. We expected post-contest ESH titers to vary positively with the number of aggressive behaviors displayed by females, and that winner females would have higher titers than losers. Another common method that enables understanding of how hormonal change affects individual responses is hormone manipulation via administration of a given amount of hormones (Tibbetts and Izzo, 2009). We therefore set up a second experiment to determine the effect of ESH, at different titers and time delays, on the number of mature eggs. This permitted us to define the ESH injection conditions to study aggressive behavior independent of a gonadotropin effect. We then studied whether aggressiveness and outcome of contest between wasps were influenced by ecdysone treatment. We expected that individuals treated with ecdysone would display more aggressive behaviors, and would ultimately be more likely to win contests for hosts than control females (i.e., treated with vehicle).

#### 2. Material and Methods

#### 2.1. Laboratory breeding

We collected *E. vuilleti* on cowpea seeds infested by the bruchid beetle *Callosobruchus maculatus* in Togo (West Africa) in 2007. According to the methodology described by Jaloux *et al.* (2004), we then bred parasitoids in the laboratory (IRBI, University of Tours, France) on larvae and pupae of *C. maculatus*. We dissected cowpea seeds to collect hosts for *E. vuilleti*, which were then placed individually in a standard transparent gelatin capsule (length: 2 cm, diameter: 0.6 cm). By mimicking a cowpea seed, this system facilitates observation of the number of eggs laid by females, without significantly altering oviposition behavior (Gauthier and Monge, 1999). Previous studies have shown that after a period of acclimation, parasitoid females behave in the same manner to the presence of hosts inside seeds and capsules (Gauthier and Monge, 1999; Jaloux *et al.*, 2004), although the number of eggs laid on hosts is slightly lower inside capsules (Damiens *et al.*, 2001).

#### 2.2. Females' preparation for behavioral observations

During the following three experiments, we isolated parasitoid females directly at their emergence to prevent them from having any previous experience of oviposition and competition. We then placed them individually in petri dishes (diameter: 8.5 cm; height: 2.7 cm), provided with a piece of cotton soaked in water and one pupa of *C. maculatus* located in a gelatin capsule that was renewed each day preceding the experiments. *E. vuilleti* is a synovigenic parasitoid species (Jervis *et al.*, 2008): emerging females only have a few ready-to-lay eggs and they mature additional eggs throughout their adult life (oviposition activity increases over time and peaks three days after emergence; Jaloux *et al.*, 2004). We also provided females with one male during the first day for mating and oogenesis stimulation (Terrasse and Rojas-Rousse, 1986). We carried out all experimental procedures in a climate-controlled room at 30°C, 12:12 h light: dark and constant 70% relative humidity.

#### 2.3. Experiment 1: ESH titers, aggressiveness and outcome of contests

#### 2.3.1. Experimental procedure

149

150

151

152

153

154

155

156

157

158

159

160

161

162

163

164

165

166

167

168

169

170

171

172

173

To facilitate wasps' identification during contests, we marked them on the dorsal part of their thorax with a dot of bright yellow or bright red acrylic paint. On the day of behavioral observations, we deprived females of hosts for at least 2h before the experiment so that they were more ready to oviposit. All females were of the same age (3 days old), and marked with different colors. Paint color did not affect contest outcomes (red-painted wasps won 15 of 25 contests; binomial test: P = 0.42). At the beginning of the observation, we simultaneously introduced wasps into an arena consisting of a plastic block made of three chambers linked by a narrow channel (adapted from Petersen and Hardy, 1996; see Mathiron et al., 2019). Females could freely move throughout the entire arena. We placed either one (N = 31) or two females (N = 30) in the central chamber already containing a 4th instar larva of C. maculatus previously placed in a capsule. A previous study showed that females that experienced oviposition on C. maculatus pupae are more motivated to get access to a 4th instar larva (Mathiron et al., 2018). In a patch with hosts, females often stop their behavioral oviposition sequence after detecting a conspecific (females raised their antennae in the direction of their opponent; Mohamad et al., 2010). Wasps then either simply kick their opponent with their legs without taking their ovipositor out of the capsule (defensive behavior) or can escalate to a full attack, in which case one female generally chases her opponent away from the capsule, hits her with her head or mounts her (Mathiron et al., 2018). Chasing, hitting and mounting can lead to the loser leaving the central chamber of the arena. We therefore recorded oviposition during all tests, which contestant female displayed first oviposition behavior, and aggressive behaviors displayed by each contestant female. All observations lasted 1h or were stopped when i) one contestant female pushed her opponent out of the central chamber, ii) one exited the central chamber for at least 2 min or iii) neither contestant female touched the host nor displayed agonistic interactions for at least 2 min. When both contestant females stayed in the central chamber during the whole time of observation, the winning female was determined as the one displaying oviposition behaviors (N = 22; mean  $\pm$  S.E. eggs laid: 1.32  $\pm$  0.19).

We immediately froze wasps at -20°C after the experiments, weighed them using an electronic balance (Ohaus Discovery® model, accuracy: 0.01mg), and stored them at -20°C until sample preparation for hormonal quantification. Due to the small body of *E. vuilleti* females (mean body mass  $\pm$  S.E. = 1.52  $\pm$  0.03 mg; N = 91), we were not able to collect the hemolymph from individuals both before and after behavioral observations. In order to keep as much biological material as possible for subsequent ESH quantification, we also did not dissect females to determine their egg load.

We placed each parasitoid in a 1.5 mL conical microcentrifuge tube with 0.5 mL of methanol

#### 2.3.2. ESH quantification using Enzyme Immunoassays

(99% HPLC grade), and we crushed them with a polypropylene pestle. After one hour at ambient temperature, we centrifuged samples (10,000 *x g* for 5 min), and we transferred the supernatant methanol into a new tube. We dried down these extracts in a SpeedVac (AES 1010 Thermo Savant), and we then stored them at -20°C, until resuspending the samples in 0.180 mL of phosphate buffer (0.01 M) before quantification of ESH titers.

Immunoassays (EIA) used for quantification of ESH were conducted according to the method of Porcheron *et al.* (1989) modified for the use of a peroxidase conjugate of 20E as a tracer (De Reggi *et al.*, 1992) and adapted for *E. vuilleti* (Bodin *et al.*, 2007). The L2 polyclonal antibody (gift from Dr. Delbecque, University of Bordeaux, France) is very sensitive to ecdysone, 2-deoxyecdysone and 3-dehydro-ecdysone, but ca. six times less sensitive to 20E. Because ecdysone is the main compound found in reproductive *E. vuilleti* female, ESH titers are expressed in ecdysone equivalents (E-eq., expressed in units of pg/ mg of female parasitoid), as this compound was used for reference curves.

To verify the reproducibility of our results, each sample measured by EIA was analyzed in duplicate.

#### 

#### 2.4. Experiment 2: Effect of ecdysone on females' reproductive status

To investigate the influence of ecdysone manipulation on female reproductive status, we randomly assigned two-day old wasps to one of four treatments: they received either 0.04  $\mu$ L of HPLC grade methanol (no female died due to methanol injection during this experiment) or 0.04  $\mu$ L of three different quantities of ecdysone (i.e.  $\alpha$ -ecdysone, purity  $\geq$  90.0 %, purchased from Sigma-Aldrich, Inc.) dissolved in methanol (14, 64 or 120 pg). Immediately after being immobilized on a plate that was cooled by ice, we injected wasps into the abdomen through the intersegmental membrane using the nanoliter injector Nanoject III (Drummond Scientific Company). We then placed females individually in a petri dish and we froze them at -20°C, either 4h (N = 59, 60, 59 and 57 for injection of 0, 14, 64 and 120 pg, respectively) or 24h (N = 68, 67, 67 and 62 injection of 0, 14, 64 and 120 pg, respectively) after injection. We deprived wasps of hosts so that no mature eggs could be laid during this period. Finally, after weighing all females, we dissected them (N = 119 and 118 for 4h and 24h post-injection treatment, respectively) to count mature (i.e., ready-to-lay) oocytes.

#### 2.5. Experiment 3: Effect of ecdysone on female aggressiveness and contest outcome

To investigate the influence of ecdysone manipulation on female aggressive behavior and their probability of winning a contest, we randomly assigned three-day old wasps to two different injection treatments: either with 0.04  $\mu$ L of ecdysone diluted in methanol (quantity = 64 pg) or 0.04  $\mu$ L of methanol alone (no female died due to methanol injection during this experiment). We marked wasps the day before behavioral observations to allow individual identification during contests. We deprived females of hosts for at least 1h before the start of the contest so that they were more ready to oviposit. Based on our results from Experiment 2 (see section 3.1.), we observed contests between females from 1h to 3h post-injection to avoid an effect of ecdysone treatment on females' mature egg

load. As described in experiment 1, we then simultaneously introduced two wasps into the central chamber of the contest arena at the beginning of the observation.

We ran contests between either i) one control female (i.e., injected with methanol only) and one test female (i.e., injected with ecdysone; N = 28), or ii) between two control females (N = 25), challenging for a 4th instar larva of *C. maculatus* located in gelatin capsule and previously placed in the central chamber of the contest arena. Contests occurred between females of the same age (3 days old), marked with different colors and visually matched for size; post-experiment data analysis confirmed that contestants of the same dyad did not differ significantly in body mass (paired t-test:  $t_{52} = 0.42$ , P = 0.68). Both females could freely move throughout the entire contest arena. Observations lasted 1h maximum. During all tests, we recorded oviposition behaviors, which contestant female displayed first such behaviors, and attack behaviors displayed by each female. When both females of a dyad stayed in the central chamber during the whole time of observation, we determined the winning female as the one exhibiting oviposition behaviors (N = 44; mean  $\pm S$ .E. eggs laid:  $0.65 \pm 0.1$ ).

After each contest, we counted the number of eggs laid on the host by the winning female, and we froze all wasps at -20°C. We finally weighed them and dissected them to count the number of mature eggs in their ovaries. The initial mature egg load of winning females was calculated as the number of mature eggs in their ovaries + the number of eggs laid on the host.

#### 2.6. Statistical analysis

We performed data analyses with the software Rstudio (RStudio Team, 2016), using  $\alpha = 0.05$ . Our general approach was to use, when possible, parametric analyses in which the assumed distribution of residuals was matched to the data rather than transforming data to fit standard assumptions (Wilson and Hardy, 2002; Hardy and Briffa, 2013). However, we used non-parametric tests when parametric conditions were not satisfied.

Experiment 1: For the 30 contests that we observed during experiment 1, 25 contests were resolved (i.e., there was a clear winner and loser female). Therefore, we only considered these contests in the analysis. We first randomly assigned one of the 2 contestant females of each replicate as the focal female, using the ALEA function of Microsoft Excel. We then performed a generalized linear model (GLM) assuming a quasi-Poisson distribution of errors (link function = 'log') to test the association between post-trial ESH titers of focal females and their contest experience (i.e., no contest, winner or loser). Pairwise post hoc comparisons (function 'emmeans') were used to determine significant difference between treatments. We ran the same procedure to test the effect of an interaction between after ESH titers of focal contestant females and ESH of their opponent on the number of attacks displayed by focal contestant females. Then we calculated the relative number of attacks of focal contestant females as the ratio: 'number of attacks of the focal female / (number of attacks of the focal female + number of attacks of the opponent)' and the relative difference of postcontest ESH titers between contestant females as the ratio: '(post-contest ESH titer of the focal female – post-contest ESH titer of the opponent) / (post-contest ESH titer of the focal female + postcontest ESH titer of the opponent)'. We also defined contest outcome as a binary response: 0 = the focal contestant female lost, 1 = the focal contestant female won. We ran a GLM assuming a binomial distribution of errors (link function = 'logit') to investigate whether the interaction between the relative number of attacks of focal females and the relative difference in post-contest ESH titers between females affected the probability of the focal female winning. We used the same procedure to test whether the probability of being first to display oviposition behavior (binary response: 0 = the focal female was not first to display oviposition behavior, 1 = the focal female was the first to display oviposition behavior) was significantly associated with the relative difference in post-contest ESH titers between contestants.

249

250

251

252

253

254

255

256

257

258

259

260

261

262

263

264

265

266

267

268

269

270

271

272

273

Experiment 2: We first investigated whether the number of mature eggs differed significantly between females receiving different ecdysone quantities, 4h after injection, by performing a GLM

assuming a quasi-Poisson distribution of errors (link function = 'log'). We then ran a generalized polynomial model (GPM) with a Poisson distribution of errors (link function = 'log') to explore the effect of ecdysone treatments on the number of mature eggs 24h after injection.

Experiment 3: Of the 74 contests that we observed during experiment 3, 53 contests were clearly resolved. We only considered these contests in the following analysis. We first verified that initial egg load did not differ between ecdysone-treated females (N = 28; mean egg load  $\pm$  S.E.: 2.6  $\pm$  0.3) and control females (N = 78; mean egg load  $\pm$  S.E.: 2.4  $\pm$  0.2; Mann-Whitney test: U = 1197.5, P = 0.44). We then ran a GLM with a quasi-Poisson distribution of errors (link function = 'log') to test the effect of injection treatment, initial egg load of focal females, initial egg load of opponent females and two-way interactions between these variables on the number of attacks displayed by focal females. We also calculated the relative number of attacks of focal females as described for experiment 1, and we determined the relative difference in initial mature egg load between females as the ratio: '(initial egg load of the focal female – initial egg load of the opponent) / (initial egg load of the focal female + initial egg load of the opponent)'. We then performed a GLM with a binomial error distribution (link function = 'logit') to explore the influence of injection treatment, the relative number of attacks of focal females and the relative difference in egg load between females on the probability of the focal female winning. The model included the three main effects and the two-way interactions between variables. We used the same procedure to investigate whether the probability of being first to display oviposition behavior varied with the injection treatment received by focal females.

For all analyses, likelihood ratio and F statistics were calculated using the 'Anova' function (package car), which performs type 2 analysis of variance for GLM models, that is, invariant to the order in which effects are entered into the model (Fox and Weisberg, 2019).

#### 297

298

274

275

276

277

278

279

280

281

282

283

284

285

286

287

288

289

290

291

292

293

294

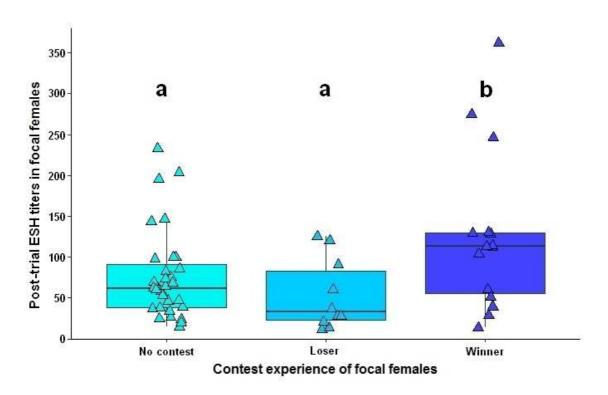
295

296

#### 3. Results

#### 3.1. Experiment 1: ESH titers, aggressiveness and outcome of contests

We found a significant difference in post-trial ESH titers between focal females with different contest experience (GLM with quasi-Poisson distribution of residuals:  $F_{2.53} = 4.48$ , P = 0.02; **Fig. 1**): winner females had significantly higher post-trial ESH titers (mean  $\pm$  S.E. = 127.2  $\pm$  25.2 pg E-eq / mg of female) than losers (mean  $\pm$  S.E. = 53.6  $\pm$  13.6 pg E-eq / mg of female; pairwise *post hoc* comparisons: P = 0.029) and females with no contest experience (mean  $\pm$  S.E. = 77  $\pm$  9.9 pg E-eq / mg of female; pairwise post-hoc comparisons: P = 0.047). However, post-trial ESH titers were not significantly different between loser females and females with no contest experience (pairwise post-hoc comparisons: P = 0.519).



**Figure 1.** Post-trial ESH titers (pg E-eq / mg of female) in focal females with different contest experience (no contest: N = 31, loser: N = 10 or winner: N = 15). \*: P < 0.05. Different letters indicate significant statistical differences.

We found that the number of attacks displayed by focal contestant females was independent of their post-contest ESH titers (GLM with quasi-Poisson distribution of residuals:  $F_{1,21} = 0.01$ , P = 0.91), their opponent's post-contest ESH titers ( $F_{1,21} = 0.32$ , P = 0.58) or the interaction between these variables ( $F_{1,21} = 0.03$ , P = 0.86).

The probability of a female winning a contest was not significantly affected by the interaction between the relative number of attacks and the relative difference in post-contest ESH titers between females (**Table 1**). However, it was significantly influenced by both factors independently (**Table 1**): winner females displayed significantly more attacks (mean  $\pm$  S.E. = 18  $\pm$  3 attacks) than their opponent (mean  $\pm$  S.E. = 9  $\pm$  2 attacks) compared to loser females (mean  $\pm$  S.E. = 9  $\pm$  2 attacks) with their opponent (mean  $\pm$  S.E. = 21  $\pm$  7 attacks; **Fig. 2A**). In addition, focal females were more likely to win contest when they had higher post-contest ESH titers (mean  $\pm$  S.E. = 127.3  $\pm$  25.2 pg E-eq / mg of female) than their opponent (mean  $\pm$  S.E. = 74.9  $\pm$  8.8 pg E-eq / mg of female) compared to loser females (mean  $\pm$  S.E. = 53.6  $\pm$  13.8 pg E-eq / mg of female) with their opponent (mean  $\pm$  S.E. = 95  $\pm$  24.3 pg E-eq / mg of female; **Fig. 2B**).

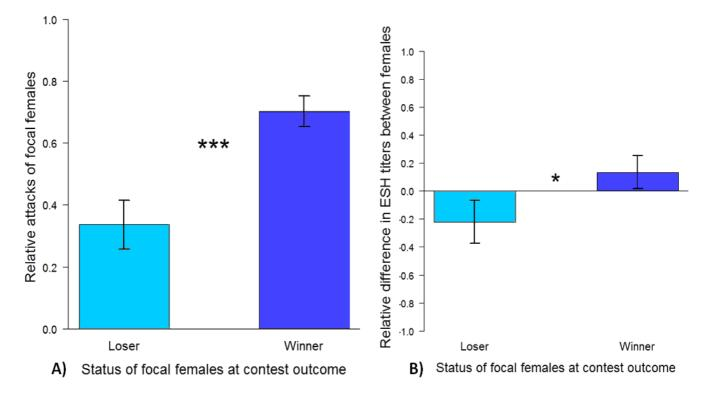
**Table 1.** Effect of relative number of attacks and relative difference in post-contest ESH titers on winning probability over host of focal females.

Factors affecting contest outcomes	Estimates	d.f.	G	P
Intercept	-5.782			
Relative attacks	13.81	1	13.9	< 0.001
Relative difference in after contest ESH titers	-2.638	1	4.57	0.03
Relative attacks x Relative difference in after contest ESH titers	13.31	1	2.35	0.12

Residuals 21

Total 24

P-values of significant explanatory variables are highlighted in bold font.



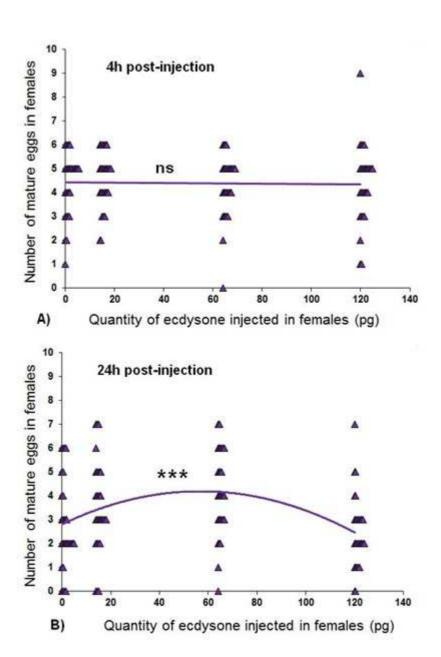
**Figure 2.** Status of focal females (loser: N = 10 or winner: N = 15) after conflict resolution (N = 25). A) Mean ( $\pm$  S.E.M.) relative attacks of focal females. \*\*\*: P < 0.001. B) Mean ( $\pm$  S.E.M.) relative difference in post-contest ESH titers (pg E-eq / mg of female) between females. \*: P < 0.05.

The probability of focal females being first to display oviposition behavior was significantly associated with the relative difference in post-contest ESH titers between contestants (GLM with binomial distribution of error:  $G_1 = 4.58$ , P = 0.03). Focal females were more likely to be first to display such behavior when they had higher ESH titers than their opponent.

## 3.2. Experiment 2: Effect of ecdysone treatment on females' reproductive status

The number of mature eggs in females did not vary across treatments 4h after injection ( $F_{1,117}$  = 0.09, P = 0.77; **Fig. 3A**). However, egg load was significantly influenced by treatment 24h after injection, with a dose-dependent effect of ecdysone injection on egg maturation reaching the highest positive effect at 64 pg ( $G_1 = 14.33$ , P < 0.001; **Fig. 3B**).





**Figure 3.** Number of mature eggs in females injected with different quantities of ecdysone. A) 4h after injection. ns: non-significant. B) 24h after injection. \*\*\*: P < 0.001. Data points have been horizontally displaced from their position to show the numbers of observations.

# 3.3. Experiment 3: Effect of ecdysone treatment on female aggressiveness and contest outcome

The number of attacks displayed by females was not influenced by injection treatment, initial egg load of females, initial egg load of their opponent, or any interactions between these variables (**Table 2**).

**Table 2.** Effect of injection treatment, initial egg load of focal females and initial egg load of the opponent females on the number of attacks of focal females.

Factors affecting aggressiveness	Estimates	df	F	P
Intercept	1.5133			
Injection treatment (control)	-0.6853	1	3.0776	0.09
Egg load of focal females	0.3183	1	3.0297	0.09
Egg load of opponent females	0.0833	1	2.8708	0.10
Injection treatment (control) x Egg load of focal females	0.0402	1	0.0303	0.86
Injection treatment (control) x Egg load of opponent females	-0.0241	1	0.0090	0.92
Egg load of focal females x Egg load of opponent females	-0.0983	1	1.2683	0.27
Residuals		46		

Total 52

Focal females: ecdysone-treated: N = 28; methanol-treated: N = 25)

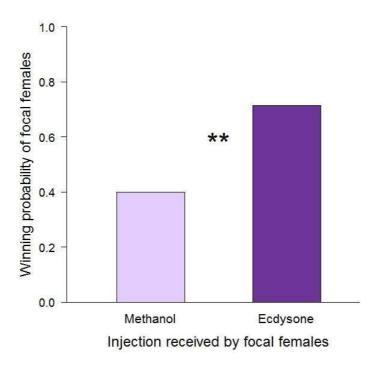
The probability of females winning contests over hosts did not vary significantly with the difference in egg load between contestants but was significantly influenced by ESH injection (**Table 3**): wasps injected with ecdysone were more likely to win contests than females injected with vehicle alone (**Fig. 4**). Moreover, there was an interaction between the relative attacks of females and the relative difference in egg load between contestants. Aggressive females had a greater chance of winning the contest, and this probability increased further when they had more ready-to-lay eggs than their opponent (see **Table 3**). There were no significant interactions between injection and either relative attacks or difference in egg load on winning probabilities (**Table 3**).

**Table 3.** Effect of injection treatment, relative number of attacks and relative difference in egg load on the winning probability over host of focal females.

Factors affecting contest outcomes	Estimates	df	G	P
Intercept	-1.8814			
Injection treatment (control)	-0.4766	1	9.88	0.002
Relative attacks	8.8585	1	19.1	< 0.001
Relative diff. in egg load	-2.9157	1	0.04	0.84
Injection treatment (control) x Relative attacks	-5.9728	1	3.78	0.05
Injection treatment (control) x Relative diff. in egg load	1.8775	1	1.08	0.30

Relative attacks x Relative diff. in egg load	7.7581	1	4.70	0.03
Residuals		46		
Total		52		

P-values of significant explanatory variables are highlighted in bold font. Focal females: ecdysone-treated: N = 28; methanol-treated: N = 25)



**Figure 4.** Winning probability of focal females according to the injection treatment they received before a contest (methanol (control): N = 25 or ecdysone in methanol: N = 28). \*\*: P < 0.01

The probability of a contestant displaying first oviposition behavior varied significantly with injection treatment (GLM with binomial distribution of error:  $G_1 = 4.66$ , P = 0.03): females injected with ecdysone were more frequently the first to display such behavior (16/28 contests) than control females (7/25 contests).

#### 4. Discussion

Our work aimed to explore the role of ESH in female aggressiveness and conflict resolution over oviposition sites (hosts) in the solitary ectoparasitoid *E. vuilleti*. First, we showed no link between naturally circulating post-contest ESH titers in females and their aggressiveness when fighting for host access, but winner females had higher ESH titers than losers after the contest and females that did not experience contest. Second, when measuring how ecdysone manipulation affects egg maturation, we found that ecdysone injection had a dose-dependent gonadotropin effects at 24h post-injection. Finally, ecdysone injections had no effect on female aggressiveness during contests over a host, but ecdysone-injected females were more likely to win contests over a host.

#### 4.1. ESH, aggressiveness and outcome of contest over host

One main finding of our study – supported by both hormone quantification and hormone manipulation – is that ESH are involved in the outcome of contests over hosts in *E. vuilleti*. First, we found that females that won fights over hosts had higher post-contest ESH titers than both loser females and females that did not experience a contest. This agrees with previous works in bumblebees (Bloch *et al.*, 2000; Geva *et al.*, 2005) and queenless ants, *Streblognathus peetersi* (Brent *et al.*, 2006), showing that ESH titers are higher in high-ranking than in low-ranking workers. Here, we are not able to determine whether ESH titers were already high in eventual winner prior to the contests or ESH titers increased as a result of winning. Supporting one hypothesis than another would need hormones quantification both before and after contest, which is not yet technically feasible in small animals such as *E. vuilleti*. Nevertheless, our results demonstrate that ESH titers are associated with the outcome of contests over hosts. Moreover, in our study, contestant females injected with ecdysone were more likely to win compared to control females. In the only one experiment that directly tested the effect of ESH injection on contests between conspecific individuals in insects, Röseler *et al.* (1984) also found that injecting 20E in females of the eusocial

wasp *Polistes dominula*, alone or coupled with JH-I, increased the probability of attaining dominant status compared to control individuals. To our knowledge, our study shows, for the first time, the importance of ESH in outcomes of intraspecific competition for the access to an indivisible resource in a solitary insect species.

In both vertebrate and invertebrate taxa, it is well known that individuals displaying higher levels of aggressiveness during intraspecific competition are more likely to win access to indivisible resources (Breed and Bell, 1983; Hsu et al., 2006; Hardy and Briffa, 2013; but see Scott, 2006). Here, we also found such a relationship between aggressiveness and contest outcome, with *E. vuilleti* females being more likely to win when showing relatively more attacks. However, this link appeared to be independent of ESH titers. Indeed, post-contest ESH titers in fighting wasps did not correlate to their level of aggressiveness and the relative number of attacks displayed by contestants did not vary significantly with the injection treatment they received. Similarly, Kelstrup et al. (2014a, b) showed no relationship between ESH titers and aggressive behaviors, neither in females of the caste-flexible epiponine wasp *Synoeca surinama*, nor in queens and workers of the swarm-founding eusocial wasp *Polybia mycans*. Altogether, these data support the idea that ESH are not involved in modulating aggressive behaviors in these insects. In *E. vuilleti*, such agonistic behaviors are mediated by JH (Mathiron et al., 2019). Although we still lack information about the interplay between both families of hormones, our present work might suggest that ESH did not stimulate JH sufficiently to mediate female aggressiveness within the time frame of our experiments (under 3 hours).

#### 4.2. ESH, egg load and contest outcome

As observed in many other insect species (reviewed in Nijhout, 1994; Swevers and Iatrou, 2009), ecdysone has a gonadotropin effect in *E. vuilleti* females. By manipulating ESH levels, we showed that wasps' egg load increased with the quantity of ESH injected after 24h, with the greatest effect at 64 pg. The absence of a measurable response of egg load to ecdysone injection at the highest dose

(i.e., 120 pg) may result from negative feedback driven by ecdysone binding its receptors (Beydon and Lafont, 1983; Parvy *et al.*, 2014). Interestingly, this gonadotropin effect was observed 24h after injection but not 4h post-injection, suggesting that egg maturation takes longer than 4h in *E. vuilleti* (see also Mathiron *et al.*, 2019). By observing wasps fighting over hosts between 1h and 3h post-injection in our last experiment, we were thus able to disentangle the effects of ecdysone and egg load on aggressiveness and contest outcome.

436

437

438

439

440

441

442

443

444

445

446

447

448

449

450

451

452

453

454

455

456

457

458

459

Female fertility is known to strongly affect behavioral strategies during contests over hosts in E. vuilleti, with wasps with a higher egg load than their opponent being more likely to win host access (Mohamad et al., 2010, 2012; Mathiron et al., 2018, 2019). Game theory models predict that the outcome of a conflict is influenced by the existing asymmetry between competitors in terms of subjective resource value (Maynard Smith and Parker, 1976; Enquist and Leimar, 1987). Parasitoid females with more ready-to-lay eggs should place a higher value in the hosts, which should lead them to win more often, as observed in different parasitoid species (e.g. Stokkebo and Hardy, 2000; Mohamad et al., 2010; but see Goubault et al., 2007). The underlying mechanisms remain, however, unknown. Because ecdysone is produced by active ovaries and partially stored in the eggs of E. vuilleti females (Mondy et al., 2006; Bodin et al., 2007), this effect of egg load asymmetry on contest outcome may actually result from the action of ESH produced by mature eggs. In experiment 1, we thus quantified post-contest ESH titers in females without determining their initial egg load (we could not dissect them without impairing ESH quantification). It is therefore possible that winner females were the ones with more ready-to-lay eggs prior to the contest; these females may have had higher ESH titers and attacked more to get access to the host. The fact that we did not observe a relationship between the number of mature eggs and winning probability in our last experiment also supports this idea: the ecdysone we injected in females bypassed the actions of ecdysone naturally produced by eggs, masking the usual link between egg load and winning success. As a result, ESH would not solely have an autocrine and/or paracrine action in the ovaries, but also an endocrine role in the mediation of female *motivation* to get access to the host.

462

463

464

465

466

467

468

469

470

471

472

473

474

475

476

477

478

479

480

481

482

483

484

460

461

#### 4.3. How can ecdysone increase the probability of winning contests?

The mechanism underlying the association between wasps with higher ESH titers and their elevated winning probability remains to be determined. From our results, it appears to be independent of the modulation of aggressive behaviors, because ESH did not drive variation in aggressiveness in our experiments. An alternative explanation would be that ecdysone increases female motivation to lay their eggs, leading them to exploit the host faster than control conspecifics. This would lead them to win host access more often. Previous studies investigating the role of ESH on E. vuilleti oogenesis found an increase in ecdysone titers after simply contacting a host, which correlated with maturation of an egg within 24 hours (Bodin et al., 2007, 2009; Casas et al., 2009). As such, females with higher ESH titers than their opponent would be more ready to lay eggs, and would thus be more likely to be first to display oviposition behavior (i.e., before their opponent). In the same way, ecdysone-injected wasps should be more likely to be the first female of the dyad to display oviposition behavior than methanol-injected females. Our analyses seem to support these expectations: focal females were more likely to be first to display oviposition behavior when they have higher ESH titers than their opponent (Experiment 1). Moreover, females injected with ecdysone were more frequently the first female of the dyad to display such behavior than control females (Experiment 3). Even if in Experiment 1 we cannot determine whether the relative difference in ESH titers between females after contest resulted from displaying oviposition behavior or the oviposition behavior associated with winning host access resulted from difference in ESH titers before contests, we hypothesize that ESH mediate female winning success by increasing their propensity to display oviposition behavior quickly. While it is well known that subjective resource value drives individuals' behavior during contests (Briffa & Hardy 2013), the underlying mechanisms remain poorly investigated, particularly in insects. The endocrine action of ESH appears to be one important pathway mediating contest behavior.

487

488

489

490

491

492

493

494

495

496

497

498

499

500

501

502

503

504

485

486

#### 5. Conclusion

By testing the role of ESH on both fertility and behavioral decisions during contests over hosts in female E. vuilleti, we have shown for the first time that ecdysone is involved in the outcome of conflicts in a solitary insect. However, we found no evidence that ecdysone fuels aggressive behaviors like JH does in this species (Mathiron et al., 2019a). This suggests that the two family hormones, ESH and JH, interact to mediate wasps' behavior during intraspecific competition for reproductive resources. Interactions between JH and ESH are already known to play a central role in different aspects of insect biology, such as metamorphosis in juveniles (reviewed in Riddiford, 2008) and the regulation of vitellogenesis and ovarian development in adults (reviewed in Bloch et al., 2009; Roy et al., 2018; see also Santos et al., 2019). In E. vuilleti, JH-III and ecdysone both favor egg maturation (Mathiron et al., 2019 and this study, respectively). Direct competition over host access between E. vuilleti females is closely related to reproduction. Thus, ESH and JH effects on behavioral strategies during contests may have been co-opted because of the joint role of these hormones on reproductive status, but particular selective advantages and constraints may have selected each one for the mediation of different behaviors. Future experiments exploring the relative and/or joint action of ESH and JH in this species would broaden our understanding of the hormonal mediation of aggressiveness and conflict resolution over indivisible resources in solitary insects.

505

506

507

#### **Funding**

This work was supported by the French Ministry of Research (2016-Bourse Ministérielle-44).

509	Acknowledgement
510	We are grateful to Joël Meunier for his numerous advices, and Adeline Dumet and Fabrice
511	Vannier for their technical assistance.
512	
513	References
514	Barton, R.A. 1993. Sociospatial mechanisms of feeding competition in female olive baboons, <i>Papio anubis</i> . <i>Animal</i>
515	Behaviour, 46, 791–802.
516	Beydon, P., & Lafont, R. 1983. Feedback inhibition of ecdysone production by 20-hydroxyecdysone in <i>Pieris brassicae</i>
517	pupae. Journal of Insect Physiology, 29(6), 529–533. https://doi.org/10.1016/0022-1910(83)90084-7
518	Bloch, G., Hefetz, A., & Hartfelder, K. (2000). Ecdysteroid titer, ovary status, and dominance in adult worker and queen
519	bumble bees (Bombus terrestris). Journal of Insect Physiology, 46(6), 1033–1040. https://doi.org/10.1016/S0022-
520	<u>1910(99)00214-0</u>
521	Bloch, G., Shpigler, H., Wheeler, D.E., & Robinson, G.E. 2009. Endocrine Influences on the Organization of Insect
522	Societies. In S.E.F. and R.T.R. Donald W. Pfaff, Arthur P. Arnold, Anne M. Etgen (Ed.), Hormones, Brain and
523	Behavior (pp. 1027–1068). San Diego. https://doi.org/10.1016/b978-012532104-4/50042-1
524	Bodin, A., Jaloux, B., Delbecque, JP., Vannier, F., Monge, JP., & Mondy, N. 2009. Reproduction in a variable
525	environment: How does Eupelmus vuilleti, a parasitoid wasp, adjust oogenesis to host availability? Journal of
526	Insect Physiology, 55(7), 643–648. https://doi.org/10.1016/j.jinsphys.2009.04.003
527	Bodin, A., Jaloux, B., Mandon, N., Vannier, F., Delbecque, JP., Monge, JP., & Mondy, N. 2007. Host-Induced
528	Ecdysteroids in the Stop-and-Go Oogenesis in a Synovigenic Parasitoid Wasp. Archives of Insect Biochemistry and
529	Physiology, 65, 103–111. https://doi.org/10.1002/arch
530	Breed, M.D., & Bell, W.J. 1983. Hormonal influences on invertebrate aggressive behavior, in: Svare, B.B. (Ed.),
531	Hormones and Aggressive Behavior. Plenum Press, New York, NY, pp. 577–590.
532	Brent, C., Peeters, C., Dietmann, V., Crewe, R., & Vargo, E. 2006. Hormonal correlates of reproductive status in the
533	queenless ponerine ant, Streblognathus peetersi. J. Comp. Physiol. A Neuroethol. Sensory, Neural, Behav. Physiol.
534	192, 315–320. https://doi.org/10.1007/s00359-005-0065-6

- 535 Briffa, M., Hardy, I.C.W., Gammell, M.P., Jennings, D.J., Clarke, D.D., & Goubault, M. 2013. Analysis of animal
- contest data. In: Hardy I.C.W., Briffa M., editors. Animal contests. Cambridge (UK): Cambridge University Press.
- 537 p. 47–85.
- 538 Casas, J., Vannier, F., Mandon, N., Delbecque, J.-P., Giron, D., & Monge, J.-P. 2009. Mitigation of egg limitation in
- parasitoids: Immediate hormonal response and enhanced after host use. *Ecology*, 90(2), 537–545.
- 540 https://doi.org/10.1890/08-0507.1
- 541 Chase, I.D. 1974. Models of hierarchy formation in animals societies. Behav. Sci. 19, 374–382.
- 542 Collias, N.E. 1944. Aggressive behavior among vertebrate animals. *Physiol. Zool.* 17, 83–123.
- 543 https://doi.org/10.1086/physzool.17.1.30151832
- Damiens, D., Imbert, E., Bressac, C., Thibeaudeau, C., & Chevrier, C. 2001. Egg-laying, pre-imaginal growth dynamics,
- and mortality in Eupelmus orientalis and Dinarmus basalis, two solitary ectoparasitoids of Callosobruchus
- 546 *maculatus. Entomologia Experimentalis et Applicata*, 99(1), 97–105. <a href="https://doi.org/10.1023/A:1018954320519">https://doi.org/10.1023/A:1018954320519</a>
- De Reggi, M., Pitoizet, N., Gharib, B., & Delbecque, J.-P. 1992. New Enzyme Immunoassays for Ecdysteroids Using
- Peroxidase as Enzyme and Polyclonal or Monoclonal Antibodies. In: Abstract of the Xth Ecdysone Workshop, p.
- 549 91
- Díaz-Uriarte, R. 1999. Anti-predator behaviour changes following an aggressive encounter in the lizard *Tropidurus*
- 551 hispidus. Proc. R. Soc. B Biol. Sci. 266, 2457–2464. https://doi.org/10.1098/rspb.1999.0946
- Elekonich, M.M., & Robinson, G.E. 2000. Organizational and activational effects of hormones on insect behavior.
- *Journal of Insect Physiology*, *46*, 1509–1515.
- Enquist, M., & Leimar, O. 1987. Evolution of fighting behaviour: The effect of variation in resource value. J. Theor.
- 555 *Biol.* 127, 187–205. <a href="https://doi.org/10.1016/S0022-5193(87)80130-3">https://doi.org/10.1016/S0022-5193(87)80130-3</a>
- Festa-Bianchet, M., Apollonio, M., Mari, F., & Rasola, G. 1990. Aggression among Lekking Male Fallow Deer (Dama
- 557 *dama*): Territory Effects and Relationship with Copulatory Success. *Ethology*, 85, 236–246.
- Festucci-Buselli, R.A., Contim, L.A.S., Barbosa, L.C.A., Stuart, J., & Otoni, W.C. 2008. Biosynthesis and potential
- functions of the ecdysteroid 20-hydroxyecdysone a review. *Botany*, 86(9), 978–987.

- Field, S.A., & Calbert, G. 1999. Don't count your eggs before they're parasitized: contest resolution and the trade-offs
- during patch defense in a parasitoid wasp. *Behav. Ecol.* 10, 122–127. <a href="https://doi.org/10.1093/beheco/10.2.122">https://doi.org/10.1093/beheco/10.2.122</a>
- Fisher, R.C. 1961. A study in insect multiparasitism. I. Host selection and oviposition. Journal of Experimental Biology,
- 563 38(3), 267-275
- Fox, J., & Weisberg, S. 2019. An R companion to applied regression (3rd ed.). New York, NY: Sage
- Gauthier, N., & Monge, J.-P. 1999. Could the egg itself be the source of the oviposition deterrent marker in the
- ectoparasitoid Dinarmus basalis? J. Insect Physiol. 45, 393–400. https://doi.org/10.1016/S0022-1910(98)00138-3
- Goubault, M., Cortesero, A.M., Poinsot, D., Wajnberg, E., & Boivin, G. 2007. Does host value influence female
- aggressiveness, contest outcome and fitness gain in parasitoids? *Ethology*, 113(4), 334–343.
- 569 <u>https://doi.org/10.1111/j.1439-0310.2006.01325.x</u>
- 570 Geva, S., Hartfelder, K., & Bloch, G. 2005. Reproductive division of labor, dominance, and ecdysteroid levels in
- hemolymph and ovary of the bumble bee *Bombus terrestris*. Journal of Insect Physiology, 51(7), 811–823.
- 572 <u>https://doi.org/10.1016/j.jinsphys.2005.03.009</u>
- 573 Hardy, I.C.W., & Briffa, M. 2013. Animal contests. Cambridge University Press.
- Hartfelder, K., Bitondi, M.M.G., Santana, W.C., & Simões, Z.L.P. 2002. Ecdysteroid titer and reproduction in queens
- and workers of the honey bee and of a stingless bee: loss of ecdysteroid function at increasing levels of sociality?
- 576 *Insect Biochemistry and Molecular Biology*, 32, 211–216.
- Hughes, J.P., Harvey, I.F., & Hubbard, S. F. 1994. Host-searching behavior of *Venturia canescens* (Grav.)
- 578 (Hymenoptera: Ichneumonidae): Interference-the effect of mature egg load and prior behavior. *Journal of Insect*
- 579 *Behavior*, 7(4), 433–454. https://doi.org/10.1007/BF02025442
- Hsu, Y., Earley, R.L., & Wolf, L.L. 2006. Modulation of aggressive behaviour by fighting experience: Mechanisms and
- 581 contest outcomes. Biological Reviews of the Cambridge Philosophical Society, 81(1), 33–74.
- 582 <u>https://doi.org/10.1017/S146479310500686X</u>
- Innocent, T.M., West, S.A., Sanderson, J.L., Hyrkkanen, N., & Reece, S.E. 2011. Lethal combat over limited resources:
- Testing the importance of competitors and kin. *Behav. Ecol.* 22, 923–931. https://doi.org/10.1093/beheco/arq209

- 585 Jakobsson, S., Brick, O., & Kullberg, C. 1995. Escalated fighting behaviour incurs increased predation risk. Anim. Behav. 586 49, 235–239. https://doi.org/10.1016/0003-3472(95)80172-3 587 Jaloux, B., Sanon, A., Huignard, J., & Monge, J.-P., 2004. Interspecific relationships between the solitary ectoparasitoid, 588 Eupelmus vuilleti (Crw.) (Eupelmidae), and its sympatric species, Dinarmus basalis (Rond.) (Pteromalidae), in the 589 presence of their host, Callosobruchus maculatus pic (Coleoptera Bruchidae). J. Insect Behav. 17, 793-808. 590 https://doi.org/10.1023/B:JOIR.0000048989.36181.4d 591 Jervis, M.A., Ellers, J., & Harvey, J.A. 2008. Resource acquisition, allocation, and utilization in parasitoid reproductive 592 strategies. Annual Review of Entomology, 53(1), 361–385. https://doi.org/10.1146/annurev.ento.53.103106.093433 Kelstrup, H.C., Hartfelder, K., Nascimento, F.S., & Riddiford, L.M. 2014a. Reproductive status, endocrine physiology 593 594 and chemical signaling in the Neotropical, swarm-founding eusocial wasp Polybia micans. J. Exp. Biol. 217, 2399-595 2410. https://doi.org/10.1242/jeb.096750 596 Kelstrup, H.C., Hartfelder, K., Nascimento, F.S., & Riddiford, L.M. 2014b. The role of juvenile hormone in dominance 597 behavior, reproduction and cuticular pheromone signaling in the caste-flexible epiponine wasp, Synoeca surinama. 598 Front. Zool. 11, 1-19. https://doi.org/10.1186/s12983-014-0078-5 599 Kelstrup, H.C., Hartfelder, K., & Wossler, T.C. 2015. Polistes smithii vs. Polistes dominula: the contrasting 600 endocrinology and epicuticular signaling of sympatric paper wasps in the field. Behav. Ecol. Sociobiol. 69, 2043-601 2058. https://doi.org/10.1007/s00265-015-2015-9 602 Kokko, H. 2013. Dyadic contests: modelling fights between two individuals. In: Hardy I.C.W., Briffa M, editors. Animal 603 contests. Cambridge (UK): Cambridge University Press. p. 5–32. 604 Kou, R., Chou, SY., Huang, Z.Y., & Yang, R.L. 2008 Juvenile hormone levels are increased in winners of cockroach 605 fights. Horm. Behav. 54, 521-527. 606 Kou, R., & Hsu, C.C. 2013. Mating enhances the probability of winning aggressive encounters in male lobster 607 cockroaches. Hormones and Behavior, 64(3), 546-556. https://doi.org/10.1016/j.yhbeh.2013.07.007
- Kou, R., Hsu, C.C., Chen, S.C., & Fang, S. 2019 Winner and loser effects in lobster cockroach contests for social
   dominance. *Horm. Behav.* 107, 49 60.

610 Mathiron, A.G.E., Pottier, P., & Goubault, M. 2018. Let the most motivated win: resource value components affect 611 contest outcome in a parasitoid wasp. Behav. Ecol. 00, 1-8. https://doi.org/10.1093/beheco/ary084 612 Mathiron, A.G.E., Earley, R.L., & Goubault, M. 2019. Juvenile hormone manipulation affects female reproductive status 613 and aggressiveness in a non-social parasitoid wasp. General and Comparative Endocrinology. 614 https://doi.org/10.1016/j.ygcen.2019.01.006 615 Maynard Smith, J., & Parker, G.A. 1976. The logic of asymmetric animal contests. Anim. Behav. 24, 159–175. 616 Mohamad, R., Monge, J.-P., & Goubault, M. 2010. Can subjective resource value affect aggressiveness and contest outcome in parasitoid wasps? Anim. Behav. 80, 629-636. https://doi.org/10.1016/j.anbehav.2010.06.022 617 618 Mohamad, R., Monge, J.-P., & Goubault, M. 2012. Wait or fight? Ownership asymmetry affects contest behaviors in a 619 parasitoid wasp. Behav. Ecol. 23, 1330–1337. https://doi.org/10.1093/beheco/ars125 620 Mohamad, R., Monge, J.-P., & Goubault, M. 2013. Do resource value and ownership status affect intensity and 621 resolution of contests in a parasitoid wasp? Entomol. Exp. Appl. 147, 99-109. https://doi.org/10.1111/eea.12049 622 Mondy, N., Corio-Costet, M.F., Bodin, A., Mandon, N., Vannier, F., & Monge, J.-P. 2006. Importance of sterols 623 acquired through host feeding in synovigenic parasitoid oogenesis. Journal of Insect Physiology, 52(9), 897-904. 624 https://doi.org/10.1016/j.jinsphys.2006.03.007 625 Moore, I. T., Hernandez, J., & Goymann, W. 2019. Who rises to the challenge? Testing the Challenge Hypothesis in fish, 626 amphibians, reptiles, and mammals. Hormones and Behavior. https://doi.org/10.1016/j.yhbeh.2019.06.001 627 Nijhout, H.F. 1994. Insect Hormones. Princeton University Press, Princeton. 628 Palombit, R.A. 1993. Lethal territorial aggression in a white-handed gibbon. Am. J. Primatol. 31, 311-318. 629 https://doi.org/10.1002/ajp.1350310407 630 Parvy, J.-P., Wang, P., Garrido, D., Maria, A., Blais, C., Poidevin, M., & Montagne, J. 2014. Forward and feedback 631 regulation of cyclic steroid production in Drosophila melanogaster. Development, 141(20), 3955-3965. https://doi.org/10.1242/dev.102020 632 633 Petersen, G., Hardy, & I.C.W., 1996. The importance of being larger: parasitoid intruder - owner contests and their

implications for clutch size. Anim. Behav. 51, 1363-1373. https://doi.org/10.1006/anbe.1996.0139

635	Porcheron, P., Moriniere, M., Grassi, J., & Pradelles, P. 1989. Development of an enzyme immunoassay for ecdysteroids
636	using acetylcholinesterase as label. <i>Insect Biochemistry</i> , 19(2), 117–122. <a href="https://doi.org/10.1016/0020-">https://doi.org/10.1016/0020-</a>
637	<u>1790(89)90081-4</u>
638	Richard, FJ., & Hunt, J.H. 2013. Intracolony chemical communication in social insects. <i>Insectes Sociaux</i> , 60(3), 275–
639	291. https://doi.org/10.1007/s00040-013-0306-6
640	Riddiford, L.M. 2008. Juvenile hormone action: A 2007 perspective. <i>Journal of Insect Physiology</i> . 54, 895–901.
641	https://doi.org/10.1016/j.jinsphys.2008.01.014
642	Ringo, J.M. 2002. Hormonal Regulation of Sexual Behavior in Insects. In <i>Hormones, Brain and Behavior</i> (pp. 93–114).
643	Elsevier. https://doi.org/10.1016/B978-012532104-4/50038-X
644	Robinson, G.E., Strambi, C., Strambi, A., & Feldlaufer, M.F. 1991. Comparison of juvenile hormone and ecdysteroid
645	haemolymph titres in adult worker and queen honey bees ( <i>Apis mellifera</i> ). Journal of Insect Physiology, 37(12),
646	929–935. https://doi.org/10.1016/0022-1910(91)90008-N
647	Röseler, P.F., Röseler, I., Strambi, A., Augier, R. 1984. Influence of insect hormones on the establishment of dominance
648	hierarchies among foundresses of the paper wasp, Polistes gallicus. Behav. Ecol. Sociobiol. 15, 133-142.
649	https://doi.org/10.1007/BF00299381
650	Röseler, P.F., Röseler, I., & Strambi, A. 1985. Role of ovaries and ecdysteroids in dominance hierarchy establishment
651	among foundresses of the primitively social wasp, Polistes gallicus. Behavioral Ecology and Sociobiology, 18(1),
652	9–13. <a href="https://doi.org/10.1007/BF00299232">https://doi.org/10.1007/BF00299232</a>
653	Roy, S., Saha, T.T., Zou, Z., & Raikhel, A.S. 2018. Regulatory pathways controlling female insect reproduction. <i>Annual</i>
654	Review of Entomology. 63(1), 489–511. https://doi.org/10.1146/annurev-ento-020117-043258
655	Santos, C.G., Humann, F.C., & Hartfelder, K. 2019. Juvenile hormone signaling in insect oogenesis. <i>Current Opinion in</i>
656	Insect Science, 31, 43–48. https://doi.org/10.1016/j.cois.2018.07.010
0.50	msect science, 51, 45–46. <u>https://doi.org/10.1010/j.cois.2016.07.010</u>
657	Schwagmeyer, P.L., & Woontner, S.J., 1985. Mating Competition in an Asocial Ground-Squirrel, Spermophilus
658	tridecemlineatus. Behav. Ecol. Sociobiol. 17, 291–296. https://doi.org/10.1007/BF00300149

659 Schwedes, C.C., & Carney, G.E. 2012. Ecdysone signaling in adult Drosophila melanogaster. J. Insect Physiol, 58(3), 660 293-302. 661 Scott, M.P. 2006. The role of juvenile hormone in competition and cooperation by burying beetles, J. Insect Physiol. 52, 662 1005–1011. https://doi.org/10.1016/j.jinsphys.2006.04.006 663 Swevers L., & Iatrou, K. 2009. Ecdysteroids and Ecdysteroid Signaling Pathways During Insect Oogenesis. In: Smagghe 664 G. (eds) Ecdysone: Structures and Functions. Springer, Dordrecht 665 Simmons, L. 1986. Intermale Competition and Mating Success in the Field Cricket, Gryllus bimaculatus (Degeer). Anim. Behav. 34, 567-579. https://doi.org/10.1016/S0003-3472(86)80126-9 666 667 Stokkebo, S., & Hardy, I.C.W. 2000. The importance of being gravid: egg load and contest outcome in a parasitoid wasp. 668 Anim. Behav. 59, 1111–1118. https://doi.org/10.1006/anbe.2000.1407 669 Terrasse, P.C., & Rojas-Rousse, D. 1986. Distribution de la ponte et évitement du superparasitisme chez l'hyménoptère 670 solitaire Bruchocida vuilleti Cwf. (Hym., Eupelmidae), parasite des stades larvaires de son hôte, Callosobruchus 671 maculatus F. (Col., Bruchidae). J. Appl. Entomol. 101, 243-256. https://doi.org/10.1111/j.1439-672 0418.1986.tb00855.x 673 Tibbetts, E.A., & Crocker, K.C. 2014. The challenge hypothesis across taxa: Social modulation of hormone titres in 674 vertebrates and insects. Anim. Behav. 92, 281–290. https://doi.org/10.1016/j.anbehav.2014.02.015 675 Tibbetts, E.A., Fearon, M.L., Wong, E., Huang, Z.Y., & Tinghitella, R.M. 2018. Rapid juvenile hormone downregulation 676 in subordinate wasp queens facilitates stable cooperation. Proceedings of the Royal Society B: Biological Sciences, 677 285. https://doi.org/10.1098/rspb.2017.2645 678 Tibbetts, E.A., & Huang, Z.Y. 2010. The challenge hypothesis in an insect: juvenile hormone increases during 679 reproductive conflict following queen loss in *Polistes* wasps. Am. Nat. 176, 123-130. 680 Tibbetts, E.A., & Izzo, A.S. 2009. Hormones and Behavior Endocrine mediated phenotypic plasticity: Condition-681 dependent effects of juvenile hormone on dominance and fertility of wasp queens. Horm. Behav. 56, 527-531. 682 https://doi.org/10.1016/j.yhbeh.2009.09.003 683 Tibbetts, E.A., Izzo, A., & Huang, Z.Y. 2011. Behavioral and physiological factors associated with juvenile hormone in 684 Polistes wasp foundresses. Behavioral Ecology and Sociobiology, 65, 1123–1131.

685	Tibbetts, E.A., Laub, E.C., Mathiron, A.G.E., & Goubault, M. 2019. The challenge hypothesis in insects. Hormones and
686	Behavior.
687	Thomas, H.E., Stunnenberg, H.G, & Stewart, A.F. 1993. Heterodimerization of the <i>Drosophila</i> ecdysone receptor with
688	retinoid X receptor and ultraspiracle. <i>Nature</i> . 362, 471–75.
689	Vogel, E.R. 2005. Rank differences in energy intake rates in white-faced capuchin monkeys, Cebus capucinus: The
690	effects of contest competition. Behav. Ecol. Sociobiol. 58, 333–344. https://doi.org/10.1007/s00265-005-0960-4
691	West-Eberhard, M.J. 1979. Sexual Selection, Social Competition, and Evolution. Proc. Amercian Philos. Soc. 123, 222-
692	234.
693	Wilson, K., & Hardy, I.C.W. 2002. Statistical analysis of sex ratios: an introduction, in: Hardy, I.C.W. (Ed.), Sex Ratios:
694	Concepts and Research Methods. Part 2. Statistical Analysis of Sex Ratio Data. Cambridge University Press, New
695	York, pp. 46–92.
696	Wingfield, J.C., Hegner, R.E., Dufty, A.M., & Ball, G.F. 1990. The challenge hypothesis -theoretical implications for
697	patterns of testosterone secretion, mating systems, and breeding strategies. Am. Nat. 136, 829-846
698	Yao, T.P, Segraves, W.A., Oro, A.E., McKeown, M., & Evans, R.M. 1992. Drosophila ultraspiracle modulates ecdysone
699	recentor function via beterodimer formation. Cell. 71, 63–72